

| e-ISSN: 2278 – 8875, p-ISSN: 2320 – 3765| www.ijareeie.com | Impact Factor: 6.392|

||Volume 9, Issue 4, April 2020||

# Fast Facial Emotion Recognition using Convolutional Neural Network and Gabor Filter

A. Aravind, G.S.B.N.S.R.Sasank, G.V.Srinivasa Reddy, T. Sundhar Kumar

B.Tech Student, Dept. of ECE, Pragati Engineering College, Surampalem, Andhra Pradesh, India

B.Tech Student, Dept. of ECE, Pragati Engineering College, Surampalem, Andhra Pradesh, India

B.Tech Student, Dept. of ECE, Pragati Engineering College, Surampalem, Andhra Pradesh, India

B.Tech Student, Dept. of ECE, Pragati Engineering College, Surampalem, Andhra Pradesh, India

**ABSTRACT:** The emotions that evolved in the human face have a great influence on decisions and arguments about various subjects. The emotional states of a person can be classified into six main categories: surprise, fear, disgust, anger, happiness, and sadness. Unsheathe of these emotions from the face images can help in human-computer interaction as well as many other applications. A deep-learning-based framework is proposed in this paper for human emotion recognition. The framework proposed in this paper uses the Gabor filters for feature extraction and then a convolutional neural network (CNN) for classification. The experimental results show that the proposed methodology increases both the speed training process of CNN and the recognition accuracy.

**KEYWORDS**: CNN, Gabor filter, Deep-learning-based framework, facial emotion.

# I. INTRODUCTION

Emotions have an important role in our everyday lives, and directly affect decisions, reasoning, attention, prosperity, and quality of life of the human. Initiating communication between people is through emotions and facial expressions. These days, with the influence of computers on human lives and the mechanization of the lives of individuals, the establishment of human and computer interaction (HCI) has played a crucial and very important role. Recently, deep neural networks achieved significantly good results in modeling complex patterns. A deep-learning-based framework is proposed in this paper for human emotion recognition. The proposed framework uses the Gabor filters for feature extraction and then the deep convolutional neural network.

S. L. Happy and A. Rout ray[1], Extraction of discriminative features from salient facial patches plays a vital role in effective facial expression recognition. His method is found to perform well consistently in different resolutions, hence, providing a solution for expression recognition in low resolution images. A. Nicolai and A. Choi [2] In his method, subject's face and facial features (eyes, mouth, etc.) are extracted. Next, the relevant identifying points are extracted from each facial feature. In the emotion recognition stage, the identifying points are used to fuzzify and determine the strength of different facial actions. These strengths are then used to determine the subject's displayed emotion.

### **II.EXISTING METHOD**

The convolutional neural network is one of the most popular ways of analyzing images. This method is based on a two-level CNN framework. The first level is background removal which is used to extract emotions from an image. Here, the CNN network module is used to extract the primary expressional vector (EV). The EV is acquired using a perceptron unit applied on a background-removed face image. Each of the convolutional layers receives the input data, transforms it, and then gives it to the next layer. All the convolutional layers were capable of pattern detection. Each convolutional layer has four filters. The input image fed to the first-part CNN generally consists of shapes, edges, textures, and objects. The circle detector, edge detector, and corner detector filters are used at the start of the convolutional layer 1. Once the face has been detected, the second part CNN filter extracts facial features, such as ears, eyes, lips, nose, and cheeks. The second part CNN

746



| e-ISSN: 2278 – 8875, p-ISSN: 2320 – 3765| <u>www.ijareeie.com</u> | Impact Factor: 6.392|

# ||Volume 9, Issue 4, April 2020||

has layers with  $3\times3$  kernel matrix, e.g., [0.25, 0.17, 0.9; 0.89, 0.36, 0.63; 0.7, 0.24, 0.82]. These values are selected between 0 and 1 initially. Here, we used minimum error decoding to optimize the filter values. Once the filter is adjusted by supervisory learning, it is then applied to the background-removed face (i.e., on the output image of the first-part CNN), for detection of different facial parts (e.g., eye, lips. nose, ears, etc.)

# III.PROPOSED METHOD

The facial emotion recognition can be done using CNN only, but the accuracy is very low. So, in order to increase the accuracy, we have come with this method in which additional Gabor filters are used. In the proposed method, the input image can be resized to our requirement and is applied to Gabor filters and then convey the output results as inputs to the neural network. The output of the Gabor filter is given to the convolutional neural network.

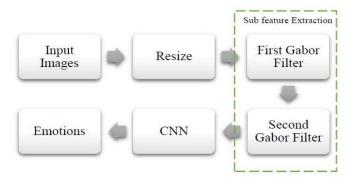


Fig: 1 proposed method

The first used Gabor filter extracts texture information in numerous scales and directions while the second extracts more sub-features from the previous Gabor feature map.

```
Equation of Gabor filter:
```

```
\begin{split} g(~x~,y;~\lambda,~\theta,~\phi,~\sigma,~\lambda) &= \exp(-(~~\|x^{\wedge}\|~^2 + \gamma/2~y'/2)/(2\sigma^{\wedge}2~)) ~\exp(~i(2\Pi x'/\lambda + j)) \\ \text{in which the important part is:} \\ g(~x~,y;~\lambda,~\theta,~\phi,~\sigma,~\lambda) &= \exp(-(~~\|x^{\wedge}\|~^4 + \gamma/2~y'/2)/(2\sigma^{\wedge}2~)) ~\cos(~2\Pi~x'/\lambda + j) \\ \text{and the pure imaginary number is:} \\ g(~x~,y;~\lambda,~\theta,~\phi,~\sigma,~\lambda) &= \exp(-(~~\|x^{\wedge}\|~^4 + \gamma/2~y'/2)/(2\sigma^{\wedge}2~)) ~\sin(~2\Pi~x'/\lambda + j) \end{split}
```

### Where:

```
x' = x \cos\theta + y \sin\theta and y' = -x \sin\theta + y \cos\theta
```

Here,  $\lambda$  — It represents the wavelength of the sinusoidal component.

 $\Theta$  — It represents the orientation of the traditional to the parallel stripes of Gabor function.

 $\Psi$  — It represents the phase offset of the sinusoidal function.

 $\sigma$  — It represents the sigma/standard deviation of the Gaussian envelope.

y — It represents the spatial ratio.



| e-ISSN: 2278 - 8875, p-ISSN: 2320 - 3765| <u>www.ijareeie.com</u> | Impact Factor: 6.392|

# ||Volume 9, Issue 4, April 2020||

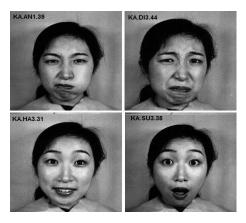


Fig-2: Original images

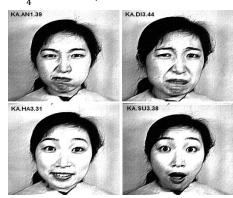
Following are the images shown after applying the first& second Gabor filters on original images with the following parameters:

$$(x, y)=(18,18), \theta = \frac{\pi}{4}, \sigma = 1.5, \varphi = 0, \lambda=5$$

-----First Gabor filter

$$(x, y)=(18,18), \theta = \frac{3\pi}{4}, \sigma = 1.5, \varphi = 0, \lambda=5$$

-----Second Gabor filter



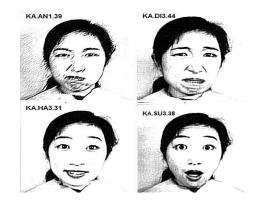


Fig-3:Output of first Gabor filter

Fig-4:Output of secondGabor filter

# **IV.RESULTS**

We have tested the proposed method on a variety of images which gives the output with much more accuracy than the existing CNN method. The below table shows the comparison of accuracy of proposed method and simple CNN. The proposed approach needs less time than the CNN approach to achieve the same accuracy. However, increase of running time is expected.

Epoch	CNN Method Accuracy	2Gabor +CNNMethod
1	0.1050	0.1326
10	0.5138	0.8619
15	0.7348	0.9227
20	0.8343	0.9558
25	0.9006	0.9779
30	0.9116	0.9716

Table -1 :Comparison of accuracy



| e-ISSN: 2278 – 8875, p-ISSN: 2320 – 3765| <u>www.ijareeie.com</u> | Impact Factor: 6.392|

# ||Volume 9, Issue 4, April 2020||

Following are the graphs of accuracy of simple CNN method and proposed method

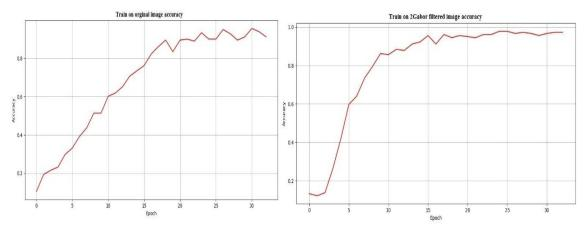


Fig-5:Graph of Simple CNN method

Fig-6: Graph of Proposed method

Theseare the output images:



Fig-7: output images

### **V.CONCLUSION**

The experimental results show that with the help of Gabor filter, the system learning became faster and the accuracy has improved profoundly. This is because the Gabor filter actually extracts the image sub-feature and gives it to the neural network. By doing this, the convolutional neural network receives a number of sub-feature and takes one step further in extracting the emotions from the faces.

### REFERENCES

[1] S. L. Happy and A. Routray, "Automatic face expression recognition using features of salient facial patches," IEEE Transactions Affective Computing, vol. 6, 1-12, 2015. on pp. [2] A. Nicolai and A. Choi, "Facial Emotion Recognition Using Fuzzy Systems," in 2015 IEEE International Conference on Systems, Man. Cybernetics, 2015. 2216-2221. and [3] M. H. Abbasi, B. Majidi, and M. T. Manzuri, "Deep cross altitude visual interpretation for service robotic agents in smart city," in 2018 6th Iranian Joint Congress on Fuzzy and Intelligent Systems (CFIS), 2018, pp. 79-82. [4] Y. Tang, X. M. Zhang, and H. Wang, "Geometric-Convolutional Feature Fusion supported Learning Propagation for



| e-ISSN: 2278 – 8875, p-ISSN: 2320 – 3765| www.ijareeie.com | Impact Factor: 6.392|

### ||Volume 9, Issue 4, April 2020||

Recognition," **IEEE** face expression Access, vol. 6, 42532-42540, 2018. pp. [5] G. Pons and D. Masip, "Supervised Committee of Convolutional Neural Networks in Automated face expression Analysis," **IEEE** Transactions on Affective Computing, vol. 343-350, 2018. [6] H. Lee and S. Lee, "Arousal-valence recognition using CNN with STFT feature-combined image," Electronics Letters, pp. 134-136, [7] P. Tzirakis, G. Trigeorgis, M. Nicolaou, B. Schuller, and S. Zafeiriou, End-to-End Multimodal Emotion Recognition Using Deep Neural Networks vol. PP. 2017. [8] S. Li, W. Deng, and J. Du, "Reliable Crowdsourcing and Deep Locality- Preserving Learning for Expression Recognition within the Wild," in 2017 IEEE Conference on Computer Vision and Pattern Recognition (CVPR), 2017, pp. 2584-2593. [9] H. Li, J. Sun, Z. Xu, and L. Chen, "Multimodal 2D+3D face expression Recognition With Deep Fusion Convolutional Neural Network," **IEEE** Transactions Multimedia, vol. 19, 2816-2831, 2017. pp. [10] T. Wu, M. S. Bartlett, and J. R. Movellan, "Facial expression recognition using Gabor motion energy filters," in 2010 IEEE Computer Society Conference on Computer Vision and Pattern Recognition - Workshops, 2010, pp. 42-47. [11] B. Kwolek, "Face Detection Using Convolutional Neural Networks and Gabor Filters," in Artificial Neural Networks: -ICANN Inspirations 2005, Berlin, Heidelberg, [12] A. Fadaeddini, M. Eshghi, and B. Majidi, "A deep residual neural network for low altitude remote sensing image classification," in 2018 6th Iranian Joint Congress on Fuzzy and Intelligent Systems (CFIS), 2018, pp. 43-46.